Overview of the Airbnb community in :

# Saint Paul, Minnesota, United States

## Chose an aggregation level

city state country

### Pick an area

Saint Paul, Minnesota, United States

#### Pick a date

2015 (calendar year) 2016 (calendar year) May 1, 2017

#### **All Definitions**

Annual Earnings (Typical Host)

Median value of total income earned by host during the one-year study period.

Annual earnings are presented for typical hosts.

Average Length of Stay

The average length of stay per guest, rather than per trip.

Airbnb community members who stay in Airbnb listings.

Airbnb community members who rent space on Airbnb.

All guests visiting a particular location. Inbound guests includes guests who live in

the same location they may have stayed in.

Listing (Active)

A property listed on Airbnb. Listings may include entire homes or apartments, private rooms or shared spaces. Active Listings are all listings that appear on the website during a search. Active listings do not necessarily have availability on a

particular date or at all.

Entire Home / Apartment A listing where the guest can rent the entire home from the host. The host is

not present in the home during the guest's stay.

Private Room Listing

A listing where the guest can rent a private bedroom within a home. The host may be present in other parts of the home during the guest's stay, and the guest may share common spaces like the kitchen, living room, and/or a bathroom with the

Shared Room Listing

A listing where the guest can rent a communal space, such as a shared bedroom or a living room sofabed, within a home. The host may be present in the home during the guest's stay, and the guest may share common spaces like the kitchen and/or a

bathroom with the host.

Nights Hosted

Total number of nights a given listing is rented through Airbnb in the study period. Only listings that were active as of the start of the study period, and had at least one booking during the study period are included, in order to present the most

representative annual values for Airbnb hosting activity.

All guests from a particular location who booked an Airbnb listing, regardless of where the listing is. There may be some minor overlap between Inbound Guests and Outbound Guests. All guests associated with a particular reservation are

attributed to the location of the booking guest.

Typical Host

The median host for all hosts who had at least one active listing as of the start of the study period and at least one booking during the study period. Typical host definitions are used to calculate Annual Earnings and Nights Hosted. Presenting the median value for all hosts who were active as of the start of the study period provides the most representative values for the Airbnb host community.



# Overview of the Airbnb Community in Saint Paul, Minnesota, United States

The following page captures the Airbnb community in Saint Paul, Minnesota, United States

#### **HOSTS**

CURRENT ACTIVE HOSTS as of 2016 (calendar year)

200

AVERAGE HOST AGE

43

ANNUAL EARNINGS FOR A TYPICAL HOST

\$7,300

#### **GUESTS**

INBOUND GUEST ARRIVALS IN THE PAST YEAR

10,000

AVERAGE LENGTH OF STAY PER GUEST

4

OUTBOUND GUEST ARRIVALS IN THE PAST YEAR

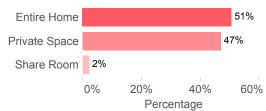
44,000

#### **LISTINGS**

NIGHTS HOSTED PER YEAR FOR A TYPICAL LISTING

70

CURRENTLY ACTIVE LISTINGS BY TYPE





# Overview of the Airbnb Community in Saint Paul, Minnesota, United States

The following page captures the Airbnb community in Saint Paul, Minnesota, United States

#### **HOSTS**

AVERAGE HOST AGE

ANNUAL EARNINGS FOR A TYPICAL HOST

43

\$7,300

#### **GUESTS**

INBOUND GUEST ARRIVALS IN THE PAST YEAR

10.000

AVERAGE LENGTH OF STAY PER GUEST

OUTBOUND GUEST ARRIVALS IN THE PAST YEAR

IN THE PAST

44,000

LISTINGS

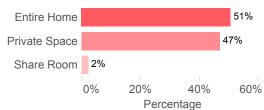
**ACTIVE LISTINGS** 

296.0

NIGHTS HOSTED PER YEAR FOR A TYPICAL LISTING

70

CURRENTLY ACTIVE LISTINGS BY TYPE





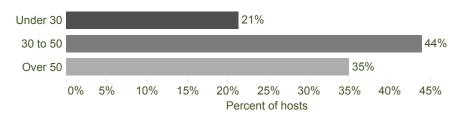
### **Airbnb Host and Guest Profile**

Airbnb hosts in Saint Paul, Minnesota, United States are respectful community members who enjoy sharing their homes with guests from all over the world.

#### **HOST PROFILE**



AGE BREAKDOWN



#### **GUEST PROFI...**

AVERAGE GROUP SIZE

PERCENTAGE OF TRIPS THAT INVOLVE 4 OR FEWER GUESTS

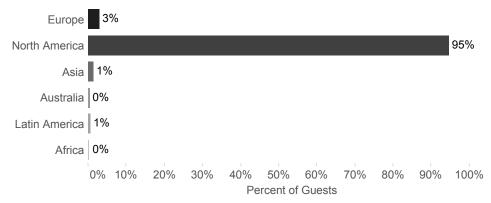
AVERAGE AGE OF BOOKING GUESTS

2.1 people

96%

41

**GUEST ORIGIN** 



Note: All data above is drawn from Airbnb proprietary bookings data. Data based on the one year period preceding January 1, 2017



# **Hosting Behavior**

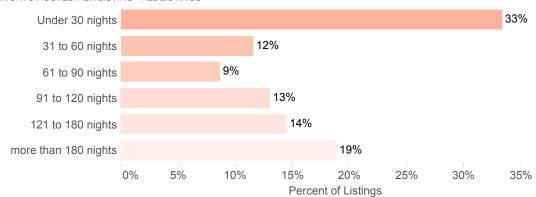
For many hosts in Saint Paul, Minnesota, United States, home sharing is an economic lifeline that makes it possible for residents to pay the bills, make ends meet, and stay in the cities they love. Hosts tend to host occasionally throughout the year, and earn modest but significant supplemental income.

NIGHTS HOSTED PER YEAR BY A TYPICAL HOST ANNUAL EARNINGS FOR A TYPICAL HOST

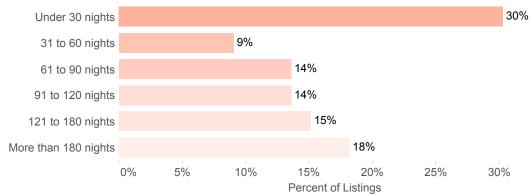
70

\$7,300

#### NIGHTS HOSTED PER LISTING - ALL LISTINGS



#### NIGHTS HOSTED PER LISTING - ENTIRE HOME LISTINGS



Note: All data above is drawn from Airbnb proprietary bookings data. Data based on the one year period preceding January 1, 2017



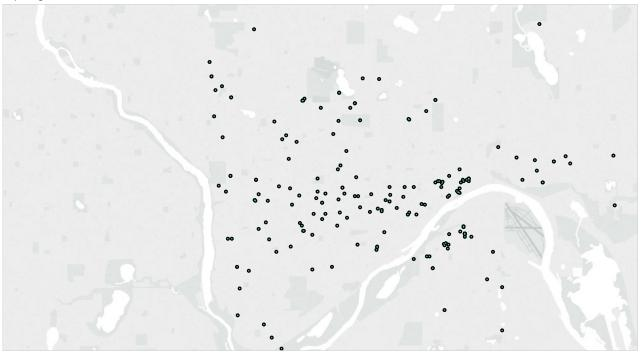
# **Geographic Distribution of Listings**

The following page the geographic distribution of active listings in Saint Paul, Minnesota, United States

Aggregation Level
 city
 state
 country

Pick an area Saint Paul, Minnesota, United States

Map listings that were booked in the last 12 months in Saint Paul, Minnesota, United States



Note: All data above is drawn from Airbnb proprietary bookings data. Data based on the one year period preceding January 1, 2017

